

BURNET COUNTY EMERGENCY SERVICES DISTRICT #2 P.O. BOX 249 BUCHANAN DAM, TEXAS 78609-0249

Minutes (Official) – May 21, 2020

1. (AI)¹Call meeting to order. (Schneider)

(AD)²At 09:56 a.m., May 21, 2020, the Meeting of the Board of Emergency Service Commissioners of Burnet County Emergency Services District #2 was called to order in the Cassie Volunteer Fire Department Conference Room, 3900 RR 690, Burnet, Texas 78611. Notice of this meeting (Enclosure 1) had been previously posted at the Burnet County Courthouse and the Cassie Community Center in compliance with the provisions of Chapter 551, Texas Government Code. Additionally, due to a State of Emergency and/or Local Disaster caused by COVID-19 pandemic, the Board of Commissioners of Burnet County Emergency Service District #2 held its meeting in Accordance with Section 418.016 of the Texas Government Code; Governor Abbott suspended various provisions of the Texas Open Meeting Act requiring Officials and members of the public to be physically present at a specified meeting location (the "Proclamation"). In accordance with the Proclamation, the District implemented procedures to allow members of the public to participate and address the Board of Commissioners during the Telephone/Video Conference and via Facebook Live.

2. (AI) Establish a quorum. (Schneider)

(AD) Board member in attendance were: Ben Schneider Robbie Cheatham Donna Kiley Sharon Barclay

Commissioner Schneider confirmed a quorum was present

3. (AI) Pledge of Allegiance.

(AD) The quorum having been established, the Pledge of Allegiance to the United States was rendered with appropriate honors

¹ AI – Agenda Item

² AD – Action and/or Discussion by BCESD-2Commissioners

4. (AI) Invocation.

(AD) The Invocation was offered by Commissioner Barclay

5. (AI) Welcome telephone/videoconferencing guests.

(AD) Commissioner Schneider welcomed attending guests who included:
 CVFD Fire Chief Derrick Curtis
 CVFD EMS Lieutenant Laura Schneider

No announced videoconferencing guests

6. (AI) Comments from the Board and Public not scheduled on the agenda may speak, however no action can be taken on these items and the Board will not debate the comments at this meeting. Comments regarding specific agenda items should occur when the item is called.

(AD) Commissioner Schneider read a post from Next Door complimenting the Cassie VFD regarding their response following the storm that had occurred over the weekend.

7. (AI) Accept minutes from April 23, 2020 meeting.

(AD) Commissioner Schneider called for comments or corrections from the Board regarding the minutes from the April 23, 2020 BCESD#2 meeting. With no additional changes, Commissioner Schneider accepted the minutes as presented.

8. (AI) Report from the Cassie VFD Chief Number and types of calls Training activity Other department activities

(AD) Chief Curtis reported a total of 10 calls for the month of April; 7 EMS and 3 Fire Calls; year-to-date 41 EMS and 14 Fire Calls. Two calls in April were Out of District, one in far north Burnet County that accounted for an extended response time; overall response times remain 8 minutes 15 seconds year-to-date. Average personnel per call for April is 4.2. Overall man hours year-to-date is 1139 hrs. (Enclosure 2)

No major events or issues were reported for April; Chief Curtis reported that maintenance projects were performed and to anticipate expenditures for this work.

Minutes BCESD #2 May 21, 2020 Page **2** of **36** Commissioner Schneider asked if the Burnet County Fire Chief's meetings were still occurring quarterly; Chief Curtis reported that the last meeting was in March and the next meeting is scheduled in June; unsure how this will be affected due to COVID-19, but that there had remained good collaboration via email.

9. (AI) Cassie VFD Financial Report

(AD) Lt. Schneider provided the Board a summary of the CVFD Financial Report (Enclosure 3). As of April 30, 2020, CVFD had a balance of \$100,620.31 in Checking; a large portion was due to receiving the Quarterly ESD Disbursement and funds for Capital Expenditures. Total income for April was \$56,011.46 and expenses for April were 16,059.62 which included the Capital expense of the lawnmower. Total expenses for October2019 –April 2020 are \$119,724.22 which is still under budget.

Lt. Schneider reported that she expected upcoming expenditures to include testing of equipment and maintenance expenses.

10. (AI) Discussion and/or action concerning Cyber Security Training H.B. 3834

(AD) Chief Curtis and Commissioner Barclay reported on the upcoming Cybersecurity requirement that was enacted last year by HB3834. This bill requires state and local government employees (including ESD's) to complete a certified Cybersecurity training annually, with an initial deadline of June 14, 2020. Chief Curtis reported that he found one vendor that will provide on-line training for \$40/person. Commissioner Barclay reported that Burnet County is part of a coalition, at least at the County level and was unsure if their participation could roll over to the ESD. There was much discussion related to the lack of publication of this requirement by SAFE-D. Commissioner Schneider is going to contact Burnet County Commissioner Luther and try to gather information as to Burnet County's plan for compliance.

11. (AI) Approve budgeted Capital Expenditure, if appropriate.

(AD) Chief Curtis reported the purchase of tires for the Tender Truck (Enclosure 4). The budgeted amount was \$5000; however, the total cost was \$3510. The tires were purchased at Hill Country Tire. This was a previously approved amount and presented for information only.

12. Treasurer Report for ESD #2

(AD) Commissioner Schneider presented the ESD Treasurers Report in Commissioner Bremer's absence (Enclosure 5). The balance in the ESD accounts on April 30, 2020 of \$307,146.03, comprised of CD#33086 in the amount of \$155,376.28 and FSB Checking in

> Minutes BCESD #2 May 21, 2020 Page **3** of **36**

the amount of \$151,769.75. Total income for the period was \$1991.58 and expenses of \$42,341.41; for an operating loss of \$40,349.83 and Net Income Balance of 20,542.31.

Commissioner Schneider asked for any additional questions; the report was accepted as presented.

13. (AI) Discussion and/or action concerning the disbursement of ESD #2 funds

(AD) Commissioner Schneider reported that the dues for SAFE-D had been paid.

14. (AI) Discussion and/or action concerning Sales Tax proposition activities.

(AD) Commissioner Schneider presented the "Sales Tax Election, Things to Do" list (Enclosure 6) for continued reference.

- Advise Doug Ferguson of Cassie VFD's intention to "order an election" for November 3, 2020. Due in May 2020.
 All were in agreement to proceed and Lt. Schneider will take on this task as she already has had contact with Mr. Ferguson.
- Submit ESD#2 Proposition "A" language to Doug Ferguson around August 20, 2020. Need to firm this date up.
 Lt. Schneider agreed to complete this task. There is already set verbiage related to this Proposition.
- 3. Submit \$1000.00 payment to Burnet County Election Office in November 2020. (ESD #2 will be billed)

Commissioner Bremer will complete this as the course of the Treasurer's duties. Commissioner Barclay made the statement that we will need to include this in the 2021 Budget.

- 4. Organize and distribute our first mailer. Date to send out-Assemble & mail out-Chief Curtis had the proposed mailer and envelope available for preview (Enclosure 7); the wording, graphics and overall quality met with much positive response. It was estimated that the cost for production will be approximately \$229.37 and postage \$385. All were in agreement to send the mailer out on or around June 1. The ESD will reimburse Cassie VFD for the expense.
- 5. Do we want to send another letter? When mail out? Message-There was much discussion related to sending another mailer. It was agreed that in lieu of the cost of an additional mailer to send the information out via Social Media – Next Door and Facebook on a monthly basis until August (July and August 1).

- 6. Do we want to develop "get out the vote" post card mailers? Message? When mail-It was discussed to proceed with a postcard mailer, mid-October before Early Voting. The postcard would be neutral and show the language of the Proposition, polling locations with dates and times, and a reminder to vote.
- 7. Do we want any signs made up, what should they read, when should they be displayed and where?

It was widely agreed not to pursue making signs.

8. Do we want a newspaper interview about ESD #2's election proposition? Who wants to respond? Date?

There was much discussion related to a newspaper interview. All agreed it would be favorable to do this although unsure of the publication (Burnet Bulletin v. Picayune or both) There was much discussion around having Chief Curtis and a Commissioner(s) to provide this interview. There were suggestions made that our language needs to reflect the necessity of the Sales Tax Revenue and show a five-year plan and where the monies will go. The date was agreed upon to be the first part of August prior to filing.

- 9. Do we want to request POA's/HOA's post our mailer on their website? Yes, with the same wording as the mailer. Ask for publication after the mailer – July. Commissioner Schneider agreed to take on this task.
- 10. Do we want any signage for the 4TH of July parade? If so, how many and what do you want them to say? Locations? No signage
- 11. POA and Cassie Community Center Pot Luck Dinner presentation? Date? Yes, when they resume. Commissioner Schneider agreed to this task
- 12. Vote signs located at each entrance week before election? Message? It was widely agreed not to have Vote signs.

15. (AI) Calendar of Events for June 2020.A. Approve Capital expenditures if they apply.B. CVFD present Operational Budget Projection for FY 2020-2021.

(AD) Commissioner Schneider presented the stated Calendar of Events items for June 2020.

16. (AI) Distribute and review revised Sales Tax position statement letter.

(AD) Discussed on Agenda Item 14 – (Enclosure 7)

17. (AI) Secretary unable to attend July 23, 2020 meeting. Re-schedule meeting to either July 16, 2020 or July 30, 2020.

(AD) Commissioner Schneider suggested changing the meeting in July as the Secretary will be out of town. Commissioner Barclay stated that she would be back in person on July 30. The July meeting was rescheduled to July 30, 2020.

(AI) (AI) Comments from broadcast listeners and viewers.

(AD) Commissioner Schneider called for comments from listeners and viewers. There were no comments identified.

18. (AI) Next meeting: 10:00 AM Thursday, June 25, 2020.

(AD) Commissioner Schneider announced that the next regular ESD Meeting will be on Thursday, June 25, 2020 at 10:00 a.m. at the Cassie Volunteer Fire Department.

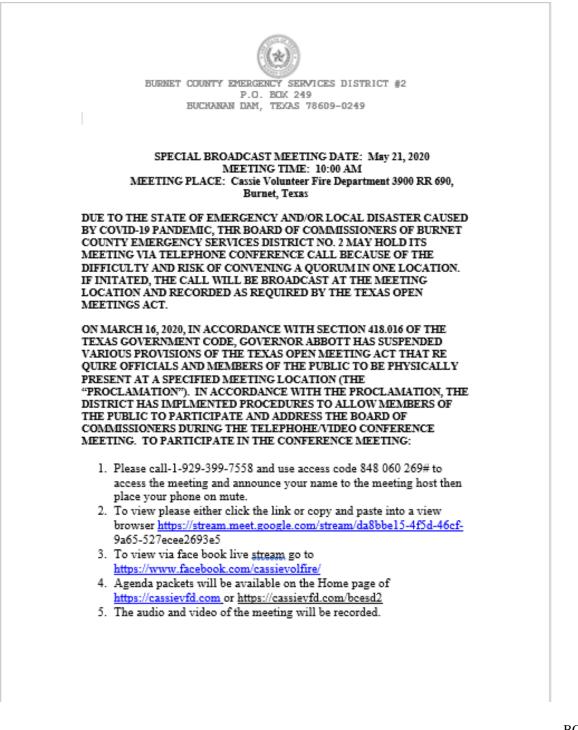
19. Adjourn

(AD) With no additional business attending, the BCESD#2 May 21, 2020 meeting was adjourned at 11:11 a.m. by Commissioner Schneider.

Sharon K. Barclay Secretary Emergency Service District 2 Burnet County May 21, 2020 Benjamin H. Schneider President Emergency Service District 2 Burnet County May 21, 2020

> Minutes BCESD #2 May 21, 2020 Page **6** of **36**

Enclosure 1



Minutes BCESD #2 May 21, 2020 Page **7** of **36** EURNET COUNTY EMERGENCY SERVICES DISTRICT #2 P.O. BOX 249 EUCHANAN DAM, TEXAS 78609-0249

AGENDA

- 1. Call meeting to order. (Schneider)
- 2. Establish a quorum. (Schneider)
- 3. Pledge of Allegiance. (Schneider)
- 4. Invocation. (Barclay)
- 5. Welcome telephone/videoconferencing guests. (Schneider)
- 6. Comments from the Board and Public not scheduled on the agenda may speak, however no action can be taken on these items and the Board will not debate the comments at this meeting. Comments regarding specific agenda items should occur when the item is called.
- 7. Accept minutes from April 23, 2020 meeting. (Schneider)
- 8. Report from the Cassie VFD Chief. (Curtis)
 - Number and types of calls
 - Training Activity
 - Other Department Activities
- 9. Cassie VFD Treasurers Report. (L. Schneider)
- Discussion and/or action concerning Cyber Security Training H.B. 3834. (Barclay & Curtis)
- 11. Approve budgeted Capital Expenditure, if appropriate. (Schneider)
- 12. Treasurers Report for ESD #2. (Bremer)
- Discussion and/or action concerning the disbursement of ESD #2 funds. (Schneider)

2 of 3

Minutes BCESD #2 May 21, 2020 Page **8** of **36**



- Discussion and/or action concerning Sales Tax proposition activities. (H.O.) (Schneider)
- 15. Calendar of Events for June 2020.
 - A. Approve Capital expenditures if they apply.
 - B. CVFD present Operational Budget Projection for FY 2020-2021.
- 16. Distribute the revised ESD #2 Sales Tax position letter. (H.O.) (Schneider)
- Secretary unable to attend July 23, 2020 meeting. Re-schedule meeting to either July 16, 2020 or July 30, 2020. (Schneider)
- 18. Comments from broadcast listeners and viewers. (Schneider)
- Next meeting: 10:00 AM Thursday, May 21, 2020 at the Cassie Fire Department.
- 20. Adjourn.

Benjamin H. Schneider, President

3 of 3

Minutes BCESD #2 May 21, 2020 Page **9** of **36**

Burnet, TX

This report was generated on 5/14/2020 11:25:52 AM

Incident Statistics

Start Date: 04/01/2020 | End Date: 04/30/2020

	INCIDEN	T COUNT				
INCIDENT	T TYPE	# INCIDENTS				
	EMS		1			
FIRS	-	3				
TOT		1	0			
		ORTS (N2 and N3)				
APPARATUS	# of APPARATUS TRANSPORTS	# of PATIENT TRANSPORTS	TOTAL # of PATIENT CONTACTS			
TOTAL						
PRE-INCIDE		LOS				
\$0.0	-	\$0.	00			
	CO CHECKS					
TOTAL						
MUTUAL AID						
Ald T)		Total				
Ald Given Ald Received		2				
Ad Reci						
#OVERL4		ING CALLS % OVER	ADDING			
#OVERLA	APPING	% OVER				
-	S AND SIREN , AVERAGE R	ESPONSE TIME (Dispatch to Ar				
Station		AS	FIRE			
Cassle VFD-Eims Station		7:04	0:13:06			
Cassie VPD-Elms Station						
		GE FOR ALL CALLS	0:15:12			
		IRNOUT TIME (Dispatch to Enr				
Station	E	NS	FIRE			
Cassle VFD-Elms Station	n 0:0	3:35	0:05:38			
	AVERA	GE FOR ALL CALLS	0:03:59			
AGEN	ICY	AVERAGE TIME O	N SCENE (MM:SS)			
Cassle VFD/ B	umet ESD 2	29	41			

Only Reviewed incidents included. CO Checks only includes incident Types: 424, 736 and 734. # Apparatus Transports = # of incidents where apparatus transported. # Patient Transports = All patients transported by EMS. # Patient Contacts = # of PCR contacted by apparatus. This report now returns both NEMSIS 2 & 3 data as appropriate. For overlapping calls that span over multiple days, total per month will not equal Total count for year. EMERGENCY REPORTING amergencymporing.com Doc kt: 1645 Page # 1 of 1

> Minutes BCESD #2 May 21, 2020 Page **10** of **36**

Burnet, TX

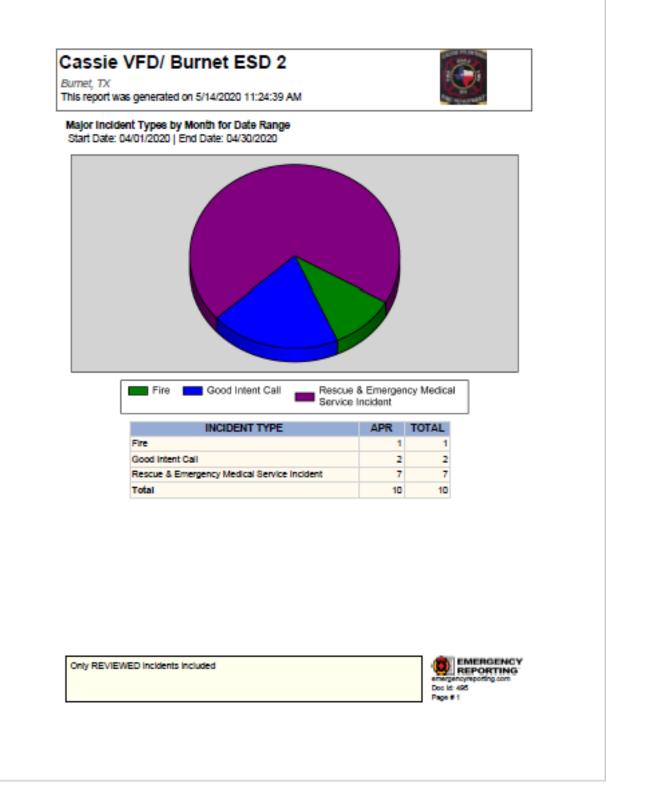
This report was generated on 5/14/2020 11:26:34 AM

Incident Statistics

Start Date: 01/01/2020 | End Date: 04/30/2020

INCIDENT TYPE # INCIDENTS EMS 41 FIRE 14 TOTAL 55 TOTAL TRANSPORTS (N2 and N3) APPARATUS # of APPARATUS TRANSPORTS # of PATIENT TRANSPORTS TOTAL # of PATIENT CONTACTS TOTAL # of APPARATUS TRANSPORTS # of PATIENT TRANSPORTS TOTAL # of PATIENT CONTACTS PRE-INCIDENT VALUE LOSSES \$368,153.00 \$55,000.00 CO CHECKS \$55,000.00 TOTAL MUTUAL AID MUTUAL AID Total Aid Type Total Aid Received 17 OVERLAPPING CALLS % OVERLAPPING # OVERLAPPING % OVERLAPPING 8 14.55 LIGHTS AND SIREN - AVERAGE RESPONSE TIME (Dispatch to Artival) Station EMS FIRE 0:10:59 0:10:29 0:16:29
FIRE 14 TOTAL 55 TOTAL TRANSPORTS (N2 and N3) APPARATUS # of APPARATUS # of PATIENT TRANSPORTS TOTAL # of PATIENT TRANSPORTS TOTAL # of PATIENT CONTACTS TOTAL LOSSES TOTAL LOSSES \$358,153.00 \$55,000.00 CO CHECKS TOTAL CO CHECKS TOTAL Ald Type Total Ald Type Total Ald Given 14 Aid Received 17 OVERLAPPING CALLS # OVERLAPPING % OVERLAPPING 8 14.55 LIGHTS AND SIREN - AVERAGE RESPONSE TIME (Dispatch to Arrival) Station EMS FIRE
TOTAL S5 TOTAL TRANSPORTS (N2 and N3) APPARATUS # of APPARATUS # of PATIENT TRANSPORTS TOTAL # of PATIENT CONTACTS TOTAL # of PRE-INCIDENT VALUE LOSSES \$368,153.00 \$55,000.00 CO CHECKS TOTAL Important MUTUAL AID Total Ald Type Total Ad Given 14 Aid Received 17 OVERLAPPING CALLS % OVERLAPPING 8 14.55 LIGHTS AND SIREN - AVERAGE RESPONSE TIME (Dispatch to Arrival) Station EMS
TOTAL TRANSPORTS (N2 and N3) APPARATUS # of APPARATUS TRANSPORTS # of PATIENT TRANSPORTS TOTAL # of PATIENT CONTACTS TOTAL Image: Contact and the c
APPARATUS # of APPARATUS TRANSPORTS # of PATIENT TRANSPORTS TOTAL # of PATIENT CONTACTS TOTAL Image: Contact State
TRANSPORTS CONTACTS TOTAL IOSSES PRE-INCIDENT VALUE LOSSES \$368,153.00 \$55,000.00 CO CHECKS TOTAL MUTUAL AID Total Ald Type Total Ald Given 14 Ald Received 17 OVERLAPPING CALLS # OVERLAPPING % OVERLAPPING 8 14.55 LIGHTS AND SIREN - AVERAGE RESPONSE TIME (Dispatch to Arrival) Station EMS
PRE-INCIDENT VALUE LOSSES \$368,153.00 \$55,000.00 CO CHECKS TOTAL MUTUAL AID Ald Type Total Ald Given 14 Ald Received 17 OVERLAPPING CALLS # OVERLAPPING % OVERLAPPING 8 14.55 LIGHTS AND SIREN - AVERAGE RESPONSE TIME (Dispatch to Arrival) Station EMS
\$368,153.00 \$55,000.00 CO CHECKS TOTAL MUTUAL AID Aid Type Total Aid Given Aid Given Aid Given Aid Received OVERLAPPING CALLS % OVERLAPPING # OVERLAPPING CALLS # OVERLAPPING CALLS # OVERLAPPING 14.55 LIGHTS AND SIREN - AVERAGE RESPONSE TIME (Dispatch to Arrival) Station EMS FIRE
CO CHECKS TOTAL MUTUAL AID Ald Type Total Ald Given Ald Given Ald Received OVERLAPPING CALLS # OVERLAPPING OVERLAPPING # OVERLAPPING Station EMS FIRE
TOTAL MUTUAL AID Ald Type Total Ald Given 14 Ald Received 17 OVERLAPPING CALLS # OVERLAPPING % OVERLAPPING 8 14.55 LIGHTS AND SIREN - AVERAGE RESPONSE TIME (Dispatch to Arrival) Station EMS
MUTUAL AID Aid Type Total Aid Given 14 Aid Received 17 OVERLAPPING CALLS # OVERLAPPING Station % OVERLAPPING to Arrival Station EMS
Ald Type Total Ald Given 14 Ald Received 17 OVERLAPPING CALLS # OVERLAPPING # OVERLAPPING Station % OVERLAPPINE (Dispatch to Arrival) Station EMS
Aid Given 14 Aid Received 17 OVERLAPPING CALLS # OVERLAPPING # OVERLAPPING % OVERLAPPING 8 14.55 LIGHTS AND SIREN - AVERAGE RESPONSE TIME (Dispatch to Arrival) Station EMS
Aid Received 17 OVERLAPPING CALLS # OVERLAPPING % OVERLAPPING 8 14.55 LIGHTS AND SIREN - AVERAGE RESPONSE TIME (Dispatch to Arrival) Station EMS
OVERLAPPING CALLS # OVERLAPPING % OVERLAPPING 8 14.55 LIGHTS AND SIREN - AVERAGE RESPONSE TIME (Dispatch to Arrival) Station EMS
OVERLAPPING % OVERLAPPING 8 14.55 LIGHTS AND SIREN - AVERAGE RESPONSE TIME (Dispatch to Arrival) Station EMS FIRE
8 14.55 LIGHTS AND SIREN - AVERAGE RESPONSE TIME (Dispatch to Arrival) Station EMS FIRE
LIGHTS AND SIREN - AVERAGE RESPONSE TIME (Dispatch to Arrival) Station EMS FIRE
Station EMS FIRE
Gasale VFD-Cillis Station 0.10.35 0.10.25
AVERAGE FOR ALL CALLS 0:11:14
LIGHTS AND SIREN - AVERAGE TURNOUT TIME (Dispatch to Enroute)
Station EMS FIRE
Cassle VFD-Elms Station 0:03:16 0:05:52
AVERAGE FOR ALL CALLS 0:03:25
AGENCY AVERAGE TIME ON SCENE (MM:SS)
Cassle VFD/ Burnet ESD 2 47:58

Minutes BCESD #2 May 21, 2020 Page 11 of 36



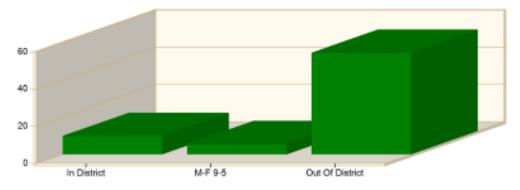
Minutes BCESD #2 May 21, 2020 Page **12** of **36**

Burnet, TX

This report was generated on 5/14/2020 11:27:55 AM

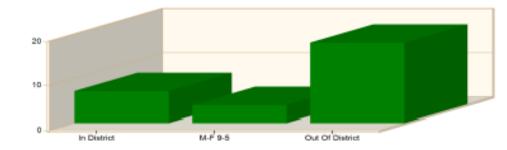
Incident Average Response Time per Shift for Date Range





SHIFT	AVERAGE RESPONSE TIME (min) (Dispatch to Arrived)	CALLS
In District	9.83	4
M-F 9-5	5.43	4
Out Of District	54.55	1
	Total Number of Calls:	9

Incident Average Response Time per Shift for Date Range Start Date: 01/01/2020 | End Date: 04/30/2020



SHIFT	AVERAGE RESPONSE TIME (min) (Dispatch to Arrived)	CALLS
In District	7.07	26
M-F 9-5	3.90	16
Out Of District	18.08	10
	Total Number of Calls:	52

Incident Average Response Time calculated from Dispatch to first arriving unit apparatus Arrived time. Only Reviewed incidents are included. Incidents that are Cancelled with no apparatus actually arriving are not part of the Incident count. EMERGENCY REPORTING amergencymporting.com Doc ld: 50 Page # 1 of 1

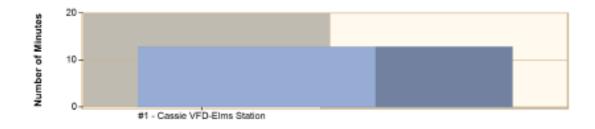
> Minutes BCESD #2 May 21, 2020 Page **13** of **36**

Burnet, TX

This report was generated on 5/14/2020 11:29:31 AM



Average Response Time per Station for Date Range Start Date: 04/01/2020 | End Date: 04/30/2020



STATION	AVERAGE RESPONSE MM:SS (Dispatch to Arrived)
#1 - Cassle VFD-Elms Station	12:50

Average Response Time per Station for Date Range Start Date: 01/01/2020 | End Date: 04/30/2020

STATION	AVERAGE RESPONSE MM:SS (Dispatch to Arrived)
#1 - Cassle VFD-Eims Station	8:15

AVERAGE RESPONSE TIME calculated from the average time difference between DISPATCH and ARRIVED times on Basic Info 4. Only REVIEWED incidents included.



Minutes BCESD #2 May 21, 2020 Page **14** of **36**

Burnet, TX

This report was generated on 5/14/2020 11:41:14 AM

Personnel Count per Incident for Date Range Start Date: 04/01/2020 | End Date: 04/30/2020

INCIDENT NUMBER OF PEOPLE NOT ON APPARATUS NUMBER DATE INCIDENT TYPE FDID ON APPARATUS TOTAL 2020-2000048 4/1/2020 09:03:08 321 - EMS call, excluding vehicle accident with injury 2 2 4 BP208 2020-2000047 4/5/2020 06:30:17 321 - EMS call, excluding vehicle accident with injury BP208 3 ٥ 3 2020-2000048 4/8/2020 20:12:28 811 - Dispatched & cancelled en route BP208 4 7 3 2020-2000049 4/9/2020 11:20:48 321 - EMS call, excluding vehicle accident with injury BP208 4 ٥ 4 4/13/2020 2020-2000050 651 - Smoke scare, odor of smoke BP208 1 1 2 18:18:00 4/18/2020 01:53:19 2020-2000051 321 - EMS call, excluding vehicle accident with injury 2 BP208 1 3 4/19/2020 04:01:34 2020-2000052 321 - EMS call, excluding vehicle accident with injury BP208 2 ٥ 2 4/21/2020 17:07:53 2020-2000053 365 - Wetercraft rescue BP208 3 2 5 4/26/2020 2020-2000054 365 - Wetercraft rescue BP208 6 0 6 08:43:11 4/28/2020 2020-2000055 132 - Road freight or transport vehicle fire BP208 6 0 6 18:25:27 AVERAGES: 3.2 1.0 4.2 Personnel Count per Incident for Date Range Start Date: 01/01/2020 | End Date: 04/30/2020 AVERAGES: 3.3 0.8 4.1 Only REVIEWED incidents included nerg orting of Doc Id: 358 Page # 1

> Minutes BCESD #2 May 21, 2020 Page **15** of **36**



This report was generated on 5/14/2020 11:41:41 AM



Personnel Count per Incident for Date Range

Start Date: 01/01/2020 | End Date: 04/30/2020

INCIDENT	INCIDENT NUMBER OF PEOPLE					
NUMBER	DATE	INCIDENT TYPE	FDID	ON APPARATUS	NOT ON APPARATUS	TOTAL
2020-2000001	1/1/2020 20:59:44	321 - EMS call, excluding vehicle accident with injury	BP208	5	٥	5
2020-2000002	1/2/2020 08:30:39	321 - EMS call, excluding vehicle accident with injury	BP208	3	٥	3
2020-2000003	1/2/2020 14:20:20	350 - Extrication, rescue, other	BP208	2	٥	2
2020-2000004	1/8/2020 00:00:00	611 - Dispatched & cancelled en route	BP208	2	2	4
2020-2000005	1/9/2020 09:20:00	321 - EMS call, excluding vehicle accident with injury	BP208	2	٥	2
2020-2000008	1/15/2020 05:38:40	321 - EMS cell, excluding vehicle accident with injury	BP208	3	٥	3
2020-2000007	1/15/2020 12:58:19	311 - Medical assist, assist EMS crew	BP208	2	٥	2
2020-2000008	1/15/2020 13:16:48	311 - Medical assist, assist EMS crew	BP208	2	٥	2
2020-2000009	1/24/2020 20:43:01	321 - EMS cell, excluding vehicle accident with injury	BP208	4	٥	4
2020-2000010	1/29/2020 13:21:41	321 - EMS cell, excluding vehicle accident with injury	BP208	1	1	2
2020-2000011	1/30/2020 12:21:03	111 - Building fire	BP208	4	2	6
2020-2000012	2/1/2020 18:42:50	321 - EMS cell, excluding vehicle accident with injury	BP208	4	0	4
2020-2000013	2/1/2020 19:18:45	321 - EMS cell, excluding vehicle accident with injury	BP208	3	2	5
2020-2000014	2/8/2020 23:44:17	321 - EMS call, excluding vehicle accident with injury	BP208	4	٥	4
2020-2000015	2/9/2020 17:07:00	341 - Search for person on land	BP208	2	2	4
2020-2000018	2/10/2020 14:35:34	321 - EMS cell, excluding vehicle accident with injury	BP208	3	٥	3
2020-2000017	2/17/2020 21:30:17	131 - Pessenger vehicle fire	BP208	4	1	5
2020-2000018	2/19/2020 11:12:00	553 - Public service	BP208	1	٥	1
2020-2000019	2/24/2020 11:47:29	321 - EMS cell, excluding vehicle accident with injury	BP208	3	٥	3
2020-2000020	2/25/2020 18:15:00	511 - Lock-out	BP208	2	٥	2
2020-2000021	2/27/2020 13:49:03	321 - EMS cell, excluding vehicle accident with injury	BP208	2	1	3
2020-2000022	2/29/2020 15:11:44	142 - Brush or brush-end-grass mixture fire	BP208	5	2	7
2020-2000023	2/29/2020 17:10:50	322 - Motor vehicle accident with injuries	BP208	6	٥	6
2020-2000024		321 - EMS call, excluding vehicle accident with injury	BP208	4	٥	4
2020-2000025	3/2/2020 10:31:08	321 - EMS call, excluding vehicle accident with injury	BP208	4	٥	4
2020-2000026	3/4/2020 14:55:23	321 - EMS cell, excluding vehicle accident with injury	BP208	4	٥	4
2020-2000027	3/5/2020 15:19:03	111 - Building fire	BP208	4	2	6
2020-2000028	3/8/2020 12:58:28	111 - Building fire	BP208	6	0	6
2020-2000029	3/8/2020 16:07:20	350 - Extrication, rescue, other	BP208	4	٥	4
2020-2000030	3/9/2020 07:01:48	324 - Motor vehicle accident with no injuries.	BP208	1	2	3
2020-2000031	3/9/2020 11:28:28	321 - EMS call, excluding vehicle accident with injury	BP208	4	0	4

Only REVIEWED incidents included

EMERGENCY REPORTING emergencyreporting.com Doc 1d: 350 Page # 1

> Minutes BCESD #2 May 21, 2020 Page **16** of **36**

INCIDENT					IBER OF PEOPLE NOT ON	
NUMBER	DATE	INCIDENT TYPE	FDID	ON APPARATUS	APPARATUS	TOTAL
2020-2000032	3/13/2020 00:51:41	321 - EMS cell, excluding vehicle accident with injury	BP208	3	O	3
2020-2000033	3/13/2020 18:18:35	622 - No incident found on arrival at dispatch address	BP208	4	1	5
2020-2000034	3/15/2020 13:50:54	322 - Motor vehicle accident with injuries	BP208	5	3	8
2020-2000035	3/15/2020 16:08:48	321 - EMS cell, excluding vehicle accident with injury	BP208	2	2	4
2020-2000038	3/15/2020 22:08:14	321 - EMS cell, excluding vehicle accident with injury	BP208	3	O	3
2020-2000037	3/17/2020 11:40:07	350 - Extrication, rescue, other	BP208	3	٥	3
2020-2000038	3/18/2020 16:04:01	321 - EMS cell, excluding vehicle accident with injury	BP208	4	0	4
2020-2000039	3/19/2020 17:57:38	321 - EMS cell, excluding vehicle accident with injury	BP208	5	0	5
2020-2000040	3/20/2020 01:19:45	321 - EMS cell, excluding vehicle accident with injury	BP208	4	D	4
2020-2000041	3/20/2020 09:41:28	142 - Brush or brush-end-grass mixture fire	BP208	6	1	7
2020-2000042	3/20/2020 14:40:50	363 - Swift water rescue	BP208	3	4	7
2020-2000043	3/26/2020 19:57:28	321 - EMS cell, excluding vehicle accident with injury	BP208	3	2	5
2020-2000044	3/27/2020 18:50:29	553 - Public service	BP208	3	3	6
2020-2000045	3/28/2020 00:47:00	324 - Motor vehicle accident with no injuries.	BP208	1	2	3
2020-2000046	4/1/2020 09:03:08	321 - EMS cell, excluding vehicle accident with injury	BP208	2	2	4
2020-2000047	4/5/2020 08:30:17	321 - EMS call, excluding vehicle accident with injury	BP208	3	0	3
2020-2000048	4/8/2020 20:12:28	611 - Dispatched & cancelled en route	BP208	3	4	7
2020-2000049	4/9/2020 11:20:48	321 - EMS call, excluding vehicle accident with injury	BP208	4	0	4
2020-2000050	4/13/2020 18:18:00	651 - Smoke scere, odor of smoke	BP208	1	1	2
2020-2000051	4/18/2020 01:53:19	321 - EMS call, excluding vehicle accident with injury	BP208	2	1	3
2020-2000052	4/19/2020 04:01:34	321 - EMS call, excluding vehicle accident with injury	BP208	2	0	2
2020-2000053	4/21/2020 17:07:53	365 - Wetercreft rescue	BP208	3	2	5
2020-2000054	4/28/2020 08:43:11	365 - Wetercreft rescue	BP208	6	٥	6
2020-2000055	4/28/2020 18:25:27	132 - Road freight or transport vehicle fire	BP208	6	O	6
		AVERAGES:		3.3	0.8	4.1
Only REVIEW	ED incidents inclu	ded			R	PORTING

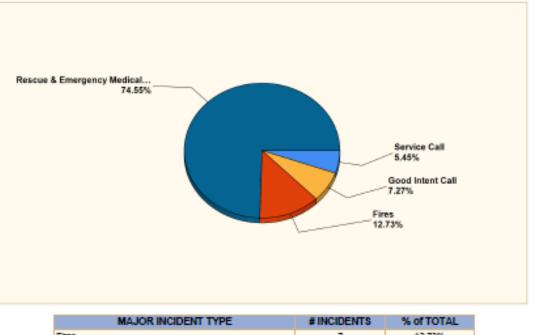
Minutes BCESD #2 May 21, 2020 Page **17** of **36**

Burnet, TX

not displayed if the count is zero.

This report was generated on 5/14/2020 11:42:51 AM

Breakdown by Major Incident Types for Date Range Zone(s): All Zones | Start Date: 01/01/2020 | End Date: 04/30/2020



medon model in the	# INCIDENTO	A OF TOTAL
Fires	7	12.73%
Rescue & Emergency Medical Service	41	74.55%
Service Call	3	5.45%
Good Intent Call	4	7.27%
TOTAL	55	100.00%



Minutes BCESD #2 May 21, 2020 Page 18 of 36

Detailed Breakdow	n by Incident Type	
INCIDENT TYPE	# INCIDENTS	% of TOTAL
111 - Building fire	3	5.45%
131 - Passenger vehicle fire	1	1.82%
132 - Road freight or transport vehicle fire	1	1.82%
142 - Brush or brush-and-grass mixture fire	2	3.64%
311 - Medical assist, assist EMS crew	2	3.64%
321 - EMS call, excluding vehicle accident with injury	28	50.91%
322 - Motor vehicle accident with injuries	2	3.64%
324 - Motor vehicle accident with no injuries.	2	3.64%
341 - Search for person on land	1	1.82%
350 - Extrication, rescue, other	3	5.45%
363 - Swift water rescue	1	1.82%
365 - Watercraft rescue	2	3.64%
511 - Lock-out	1	1.82%
553 - Public service	2	3.64%
611 - Dispatched & cancelled en route	2	3.64%
522 - No incident found on arrival at dispatch address	1	1.82%
651 - Smoke scare, odor of smoke	1	1.82%
TOTAL IN	CIDENTS: 55	100.00%

Only REVIEWED and/or LOCKED IMPORTED incidents are included. Summary results for a major incident type are not displayed if the count is zero.



Minutes BCESD #2 May 21, 2020 Page **19** of **36**



Burnet, TX This report was generated on 5/14/2020 11:44:00 AM


Total Manhours per Activity Code for Date Range

ACTIVITY CODE	# DAYBOOK ITEMS	# PEOPLE	HOURS	MANHOURS	% TOTAL TIME
1st responder training - 1st responder training	1	1	4.58	4.58	0.40%
Admin - Admin hours	50	51	60.56	60.91	5.35%
Alarm - Alarm Response	119	181	114.21	171.85	15.08%
Budget - Budget work	2	2	0.93	0.93	0.08%
Building Maint Building Maintenance	3	7	6.15	12.95	1.14%
Community Event - Pr for VFD in the Communities	5	26	15.09	70.71	6.21%
EMS Reports - EMS Reports	2	2	1.45	1.45	0.13%
ESD - ESD meeting	4	8	7.88	15.88	1.39%
ESD website - updateing ESD website	14	14	9.15	9.15	0.80%
Financiais - Financiais	8	8	25.87	25.87	2.27%
Fire Reporting - TFS, ER reporting	7	7	4.71	4.71	0.41%
Grant - Grant work, (fill out, submit, closing)	25	26	38.66	40.66	3.57%
Ind. Training - Individual Training	6	6	12.13	12.13	1.06%
Lawn - Lawns mowed and trimmed	5	5	9.53	9.53	0.84%
Mali - Mali Box Run	2	2	25.50	25.50	2.24%
Med Bag Check - Monthly Med Bag Inspection	2	2	1.98	1.98	0.17%



Minutes BCESD #2 May 21, 2020 Page 20 of 36

ACTIVITY CODE	# DAYBOOK ITEMS	# PEOPLE	HOURS	MANHOURS	% TOTAL TIME
Meet and Confer - Participating in Meet and Confer Activities	6	6	9.59	9.59	0.84%
Meeting Prep - Preperation for Fire Board and ESD meetings	5	5	3.71	3.71	0.33%
Pre-Plan - Pre-Plan Tour of Building	5	15	7.11	21.15	1.86%
Public Relations - Public Relations	7	7	2.28	2.28	0.20%
SCBA bottles - filing SCBA bottles	2	2	1.51	1.51	0.13%
Training - Company Training	18	74	138.50	333.00	29.23%
VSC - Volunteer Shift Coverage	29	29	194.69	194.69	17.09%
Weekly Maint Weekly Maintenance Truck Check	77	107	73.66	104.57	9.18%
TOTAL	404	593	769.43	1139.29	



Minutes BCESD #2 May 21, 2020 Page **21** of **36**

Enclosure 3

5:42 PM

05/13/20 Cash Basis

Cassie Volunteer Fire Department Balance Sheet As of May 13, 2020

	May 13, 20
ASSETS	
Current Assets	
Checking/Savings 1010 - CASSIE VFD-ESD2	98,595,31
TOTO - CABBLE TYD-EBD2	80,585.31
Total Checking/Savings	98,595.31
Total Current Assets	98,595.31
Fixed Assets	
1410 - Land	13,820.69
1420 - Furniture & Fixtures	7,987.10
1430 · Vehicles & Equipment	1,048,210.40
1440 - EMS Equipment	5,037.58
1450 - Communication Equipment	98,987.65
1460 - Buildings	113,750.42
1510 - Accumulated Depreciation	-738,920.38
Total Fixed Assets	548,853.44
Other Assets	
1100 - Grant Receivable	3,770.25
Total Other Assets	3,770.25
TOTAL ASSETS	649,219.00
LIABILITIES & EQUITY	
Liabilities	
Current Liabilities	
Other Current Liabilities	
2010 - Employer & Emp. Payroll Tax	1,425.32
Total Other Current Liabilities	1,425.32
Total Current Liabilities	1,425.32
Total Liabilities	1,425.32
Equity	500 400 40
3010 - Unrestricted Net Assets-Ret.Ern Net Income	598,192.18 51,601.50
rest income	51,601.50
Total Equity	647,793.68
TOTAL LIABILITIES & EQUITY	649,219.00

Page 1

Minutes BCESD #2 May 21, 2020 Page **22** of **36**

Cassie Volunteer Fire Department Profit & Loss Budget vs. Actual October 2019 through April 2020

	Oct '19 - Apr 20	Budget	\$ Over Budget
Income			
4000 - Income			
4005 · ESD payments	120,207.00	180,279.50	-40,072.50
4010 - Individual Donations 4015 - Memorial Donations	2,100.00		
4020 - Group & Company Donations	400.00		
4030 - County Funds	8,449,55	7,541.00	908.55
4040 - FD Reimbursement	1,104.61		
4065 - Training Reimbursement	2,909.00		
4070 - ESD Reimbursement	908.80		
4075 - Grant Reimbursement-nontraining	13,500.00 28,097.11	42,500.00	10 400 90
4095 - ESD Pymts-Capital Expenditures	175,828.07	210,320.50	-16,402.89 -34,494.43
Total 4000 - Income Total Income	175,826.07		
Expense	1/5,625.07	210,320.50	-34,404.43
5000 · ADMINISTRATIVE			
5005 - Accounting	750.00	1,300.00	-550.00
5010 - Legal Services	0.00	100.00	-100.00
5015 - Meetings	262.35	225.00	37.35
5020 - Office Equipment/Maint.	329.58	258.00	71.58
5025 - Office Supplies 5030 - Printer Supplies	215.91	300.00	-387.67
5035 - Shipping/Postage/PO Box Rental	12.80	150.00	-137.20
5040 · Subscrptn/Dues/Membrshp/RecMgmt	5,753.32	10,716.00	-4,982.68
5045 - Travel Allowance	0.00	100.00	-100.00
5050 - Uniforms (Caps and Shirts)	251.08	4,000.00	-3,748.92
5055 - Printing Services 5060 - Banking/SftyDepBox/Chks/BkgdCks	0.00	100.00	-100.00
5070 - Replen Petty Cash/Toll Charges	0.00	350.00	-350.00
Total 5000 - ADMINISTRATIVE	7,957.37	18,449.00	-10,491.63
5200 - PAID POSITION			
5205 - Base Salary	28,269.30	49,000.00	-20,730.70
5215 - CVFD SS & Medicare Tax Match	2,182.70	3,748.50	-1,585.80
Total 5200 - PAID POSITION	30,432.00	52,748.50	-22,318.50
5300 - BUILDING AND GROUNDS			
5305 - Bontanical Supplies	0.00	50.00	-50.00
5310 - Janitorial Supplies 5320 - Repairs and Maintenance	29.28 3.502.47	200.00	-170.74
5325 - Furn&YardEquip Rep/Rep/New	0.00	520.00	-520.00
5330 - Electrical Service	1,517.25	3,750.00	-2,232.75
5335 - Telephone Service	2,164.11	2,527.00	-382.89
Total 5300 - BUILDING AND GROUNDS	7,213.09	10,547.00	-3,333.91
5600 · COMMUNICATIONS	0.00	250.00	-250.00
5605 · Batteries, Clips, Acc. 5615 · Non-Waranty Repair	0.00	150.00	-150.00
5620 - Digital Radio and Pagers	0.00	500.00	-500.00
Total 5600 - COMMUNICATIONS	0.00	900.000	-900.00
6600 · INSURANCE			
6605 - Building and Property	2,658.00	3,613.00	-955.00
6610 · Vehicle	5,449.00 8,972.00	8,786.00	-3,337.00 71.00
6615 - Personnel Coverage	0,072.00	0,001.00	71.00
Total 6600 - INSURANCE	17,079.00	21,300.00	-4,221.00
7000 · OPERATIONS			
7010 - Fuel-Vehicle and Equipment	404.24	500.00	-95.78
7012 - Fuelman-Vehicles & Equipment 7015 - Equipment Maint/Repr-Vendor	1,933.11	4,530.00	-2,508.89
1919 - Equipment mathemapi -vendor	0.00	200.00	-000.00

Page 1

Minutes BCESD #2 May 21, 2020 Page **23** of **36**

5:49 PM 05/13/20

Cash Basis

Cassie Volunteer Fire Department Profit & Loss Budget vs. Actual October 2019 through April 2020

5:40 PM

05/13/20 Cash Basis

	Oct '19 - Apr 20	Budget	\$ Over Budget
7020 - Fire Extinguisher Test/Repr	232.80	250.00	-17.20
7025 - Fire Suppressant Supplies	0.00	5,000.00	-5,000.00
7030 - First Responder Supplies	3,486.25	4,000.00	-513.75
7035 - Ladder, Pump & Hose Testing	2,567.20	3,000.00	-432.80
7040 - Minor Tools	20.00	150.00	-130.00
7045 · Veh/Epmt Lights-Decals-Safety	0.00	100.00	-100.00
7050 · Personal Protect Equip-PPE	11,278.66	4,000.00	7,278.68
7055 - PPE Testing/Cleaning/Repair	0.00	500.00	-500.00
7060 - Rehabilitation Supplies	437.35	500.00	-82.65
7065 - Rescue Equipment Maint/Repr	172.67	100.00	72.67
7070 · SCBA Testing/Hydro/FaceMsk/Pack	0.00	1,200.00	-1,200.00
7072 - SCBA MAINTENANCE & REPAIR	250.60	500.00	-249.40
7075 - State Veh Safety Inspec&Regist	0.00	151.00	-151.00
7080 - Vehicle Maintenance/Repair	1,087.18	550.00	537.16
7085 - Vehicle Main@Repr(Vendor)	628.73	5,000.00	-4,371.27
7090 - Equipmt Replmt(Fire Fightg)	99.95	1,750.00	-1,650.05
7095 - Fire Fighting Equipmt - NEW	0.00	2,500.00	-2,500.00
7100 - Rescue Equipment - NEW	595.97	1,000.00	-404.03
7105 - Rescue Equipment - REPLMNT	0.00	200.00	-200.00
Total 7000 - OPERATIONS	23,194.69	35,981.00	-12,788.31
8000 - TRAINING			
8005 - AED, CPR, First Aid	0.00	454.00	-454.00
8020 - Training -VENDOR	6,173.47	12,500.00	-8,328.53
8025 - Per Diem Travel/Lodging	1,511.69	5,000.00	-3,488.31
8030 - Wildland	0.00	500.00	-500.00
8035 - Educational Supplies	0.00	600.00	-600.00
Total 8000 - TRAINING	7,685.18	19,054.00	-11,368.84
9000 - PUBLIC RELATIONS			
9005 - Educational Supplies	0.00	100.00	-100.00
9010 - Public Eductn/Relatn/Apprtn	0.00	500.00	-500.00
9015 - Shipping and Postage	0.00	100.00	-100.00
9020 - Printing	0.00	100.00	-100.00
9025 - Recognition/Thank You	500.00	500.00	0.00
Total 9000 - PUBLIC RELATIONS	500.00	1,300.00	-800.00
9500 - CAPITAL EXPENDITURES			
9512 - Pagers-20 New	8,930.00	9,500.00	-570.00
9515 - Fire Equipment-Folding Water Tk	0.00	2,500.00	-2,500.00
9518 - Fire Monitor Nozzle for T1#4440	0.00	2,000.00	-2,000.00
9521 - Tires-6 New Tires for T1-#4440	0.00	5,000.00	-5,000.00
9525 - Lawn/Ground Equipment	8,007.51	8,000.00	7.51
9528 - Ice Maker	3,085.47	5,000.00	-1,914.53
9530 - Medical Equipment	3,288.00	5,000.00	-1,712.00
9545 - Remodel & Repairs-Flag Pole	0.00	1,500.00	-1,500.00
9570 - Rescue Equip-Thermal Imaging Un	0.00	1,500.00	-1,500.00
9580 - Computer Equipment-Laptop	2,351.93	2,500.00	-148.07
Total 9500 - CAPITAL EXPENDITURES	25,662.91	42,500.00	-16,837.09
Total Expense	119,724.22	202,779.50	-83,055.28

Page 2

Minutes BCESD #2 May 21, 2020 Page **24** of **36**

5:47 PM	Cassle Volur	nteer Fire De	partment				
05/15/20	Profit & Loss by Class						
Cash Basis	October 20	19 through Apr	1 2020				
	ESD	ESOC	FD.	FDE	FDMA	TOTAL	
income							
4000 - Income	00,500,60	0.00	0.00	39,690,40	0.00	120,207.00	
4006 - ESD payments 4010 - Individual Donations	0.00	0.00	2,100.00	0.00	0.00	2,100.00	
4015 - Memorial Donations	0.00	0.00	150.00	0.00	0.00	150.00	
4020 - Group & Company Donations	0.00	0.00	400.00	0.00	0.00	400.00	
4030 - County Funds 4040 - FD Reimbursement	1,104.01	0.00	0.00	0.00	0,449.55	0,449.55	
4065 - Training Reimbursement	2,909.00	0.00	0.00	0.00	0.00	2,909.00	
4070 - ESD Reimbursement	906.00	0.00	0.00	0.00	0.00	906.00	
4075 - Grant Reimbursement-nontraining 4095 - ESD Pymts-Capital Expenditures	13,500.00	0.00 26,097.11	0.00	0.00	0.00	13,500.00 26,097.11	
Total 4000 - Income	90,901.01	26,097.11	2,650.00	39,690.40	0,449.55	175,826.07	
Total Income	90,901.01	26,097.11	2,650.00	39,690.40	8,449.55	175,826.07	
Expense							
5000 - ADMINISTRATIVE 5005 - Accounting	250.00	0.00	0.00	500.00	0.00	750.00	
5015 - Meetings	0.00	0.00	262.35	0.00	0.00	202.35	
5020 - Office Equipment/Maint.	29.59	0.00	299.99	0.00	0.00	329.50	
5025 - Office Supplies	215.91	0.00	0.00	0.00	0.00	362.33	
5030 - Printer Supplies 5035 - Shipping/Postage/PO Box Rental	12.00	0.00	0.00	0.00	0.00	12.80	
5040 - Subscrpth/Dues/Membrshp/RedMont	5,753.32	0.00	0.00	0.00	0.00	5,753.32	
5050 - Uniforms (Caps and Shirta) 5060 - Banking/SityDepSou/Chka/BikgdCka	251.00	0.00	0.00	0.00	0.00	251.05	
Total 5000 - ADMINISTRATIVE	6,895.03	0.00	502.34	500.00	0.00	7,967.37	
5200 - PAID POSITION							
5205 - Base Salary 5215 - CVFD SS & Medicare Tax Match	0.00	0.00	0.00	26,269.30 2,162.70	0.00	20,259.30 2,152.70	
Total 5200 - PAID POSITION	0.00	0.00	0.00	30,432.00	0.00	30,432.00	
5300 - BUILDING AND GROUNDS							
5010 - Janitorial Supplies	29.26	0.00	0.00	0.00	0.00	29.26	
5320 - Repairs and Maintenance	3,502.47	0.00	0.00	0.00	0.00	3,502.47	
5330 - Electrical Service 5335 - Telephone Service	1,517.25	0.00	0.00	0.00	0.00	1,517.25	
Total 5300 - BUILDING AND GROUNDS	7,213.09	0.00	0.00	0.00	0.00	7,213.09	
6600 - INSURANCE							
6605 - Building and Property	1,329.00	0.00	0.00	0.00	1,329.00	2,658.00	
0010 - Vehicle	2,724.50	0.00	0.00	0.00	2,724.50	5,449:00	
6615 - Personnel Coverage	5,118.50	0.00	0.00	0.00	3,053.50	8,972.00	
Total 6600 - INSURANCE 7000 - OPERATIONS	9,172.00	0.00	0.00	0.00	7,907.00	17,079:00	
7010 - Fuel-Vehicle and Equipment	234.93	0.00	0.00	0.00	109.01	404.24	
7012 · Fueiman-Vehicles & Equipment	1,620.45	0.00	0.00	0.00	312.00	1,903.11	
7020 - Fire Extinguisher TestRepr 7030 - First Responder Supplies	232.00	0.00	0.00	0.00	0.00	232.60	
7036 - Ladder, Pump & Hose Testing	2,567.20	0.00	0.00	0.00	0.00	2,567.20	
7040 - Minor Toola	20.00	0.00	0.00	0.00	0.00	20.00	
7050 - Personal Protect Equip-PPE 7060 - Rehabilitation Supplies	11,278.66	0.00	0.00	0.00	0.00	11,278.66 437.35	
7095 - Rescue Equipment Maint/Repr	172.67	0.00	0.00	0.00	0.00	172.67	
7072 - SCBA MAINTENANCE & REPAIR	250.60	0.00	0.00	0.00	0.00	250.60	
7090 - Vehicle Maintenance/Repair 7095 - Vehicle Maint/Repr(Vendor)	1,067.16 626.73	0.00	0.00	0.00	0.00	1,007.16 628.73	
7090 - Equipmt Replinit/Fire Fightg)	99.95	0.00	0.00	0.00	0.00	99.95	
7100 - Rescue Equipment - NEW	595.97	0.00	0.00	0.00	0.00	595.97	
Total 7000 - OPERATIONS	22,649.34	0.00	52.64	0.00	492.51	23,194.09	
9000 - TRAINING 9020 - Training -VENDOR	6,173.47	0.00	0.00	0.00	0.00	6,173.47	
9025 - Per Diem Travel/Lodging	1,511.09	0.00	0.00	0.00	0.00	1,511.09	
Total 8000 - TRAINING	7,605.16	0.00	0.00	0.00	0.00	7,605.16	
9000 - PUBLIC RELATIONS			800 CC		0.00		
9025 - Recognition/Thank You Tratel 2000 - Pullture PELATIONS	0.00	0.00	500.00	0.00	0.00	500.00	
Total 9000 - PUBLIC RELATIONS	0.00	0.00	500.00	0.00	0.00	500.00	
						Page 1	

Minutes BCESD #2 May 21, 2020 Page **25** of **36**

Cassle Volunteer Fire Department OS15/20 Profit & Loss by Class Cash Basis Ootober 2019 through April 2020						
ESD	ESDO	ro.	FDE .	FDMA	TOTAL	
					8,900.00	
					3,005.47	
					3,255,00	
0.00	2,351.93	0.00	0.00	0.00	2,351.93	
0.00	25,002.91	0.00	0.00	0.00	25,002.91	
53,614.62	25,002.91	1,115.10	30,932.00	0,399.51	119,724.22	
45,316.39	434.20	1,534.82	0,706.40	50.04	56,101.05	
	Profit & October 201 500 0.00 0.00 0.00 0.00 0.00 0.00 0.0	Profit & Loss by Cla October 2019 through April ESD ESD0 0.00 0,007.51 0.00 3,005.47 0.00 3,005.47 0.00 2,301.80 0.00 25,002.91 53,014.62 25,002.91	Bits Bits <th< td=""><td>Bits Bits <th< td=""><td>ESD ESD FD FDE FDMA 0.00 0.00 0.00 0.00 0.00 0.00 0.00 0.007.51 0.00 0.00 0.00 0.00 0.00 0.00 3.085.47 0.00 0.00 0.00 0.00 0.00 0.00 2.381.83 0.00 0.00 0.00 0.00 0.00 0.00 25,062.91 0.00 0.00 0.00 0.00 0.00</td></th<></td></th<>	Bits Bits <th< td=""><td>ESD ESD FD FDE FDMA 0.00 0.00 0.00 0.00 0.00 0.00 0.00 0.007.51 0.00 0.00 0.00 0.00 0.00 0.00 3.085.47 0.00 0.00 0.00 0.00 0.00 0.00 2.381.83 0.00 0.00 0.00 0.00 0.00 0.00 25,062.91 0.00 0.00 0.00 0.00 0.00</td></th<>	ESD ESD FD FDE FDMA 0.00 0.00 0.00 0.00 0.00 0.00 0.00 0.007.51 0.00 0.00 0.00 0.00 0.00 0.00 3.085.47 0.00 0.00 0.00 0.00 0.00 0.00 2.381.83 0.00 0.00 0.00 0.00 0.00 0.00 25,062.91 0.00 0.00 0.00 0.00 0.00	

Page 2

Minutes BCESD #2 May 21, 2020 Page **26** of **36** 5:41 PM 05/13/20

Accrual Basis

Cassie Volunteer Fire Department Profit & Loss Detail April 2020

Date	Name	Memo	Class	Amount
4000 · Income 4005 · ESD				
04/01/2020 04/01/2020	Burnet County E Burnet County E	3rd quarter distribution for Fire Services-operations 3rd quarter distribution for Peyroll	ESD FDE	27,994.85 12,074.15
Total 4005 ·	ESD payments			40,089.00
4010 - Indiv 04/01/2020	idual Donations Individual Donatio	George and Ann Reeves for essistance	FD	100.00
Total 4010 ·	Individual Donations			100.00
4015 - Mem 04/01/2020	orial Donations Memorial Donatio	Gene and Mary Etta Ehler-in memory of John Davis, Greg Hosterma	FD	150.00
Total 4015	Memorial Donations			150.00
4020 - Grou 04/24/2020	p & Company Donatie Network for Good	ons Donation made through, Facebook or Employer or a Fundraiser	FD	100.00
Total 4020 ·	Group & Company Do	nations		100.00
4030 - Cour 04/01/2020 04/01/2020 04/24/2020	Burnet County Fu Burnet County Fu Texes Mutuel Ins	For Jan, Feb, Mar 2020 for Local Services Due to Western Towers for radio service 1/2-Dividend from insurance company	FDMA FDMA FDMA	3,949.25 -2,064.00 908.80
Total 4030 ·	County Funds			2,794.05
4040 - FD R 04/24/2020	BCESD#2	Reimbursement for Curtis and Barcley attendance to 2020 SAFE-D	ESD	1,104.61
Total 4040 ·	FD Reimbursement			1,104.61
4065 - Train 04/24/2020	ing Reimbursement Texas A&M Fores	Reimbursement for Auto Extracation Class-R. Warford attended 2-21	ESD	385.00
Total 4065	Training Reimburseme	ent		385.00
4070 - ESD 04/24/2020	Reimbursement Texes Mutuel Ins	1/2-Dividend from insurance company	ESD	908.80
Total 4070 ·	ESD Reimbursement			908.80
4095 - ESD 04/01/2020 04/01/2020	Pymts-Capital Expen- Burnet County E Burnet County E	ditures For Capital Expenditure riding lawn mower-acct#0525 For capital expenditure of laptop for Fire Chief - (expense acct #0580)	ESDC ESDC	8,000.00 2,400.00
Total 4095 ·	ESD Pymta-Capital Ex	penditures		10,400.00
Total 4000 · Inc	ome			58,011.48
stal Income				58,011.48
spense 5000 - ADMINIS				
5025 - Offic 04/19/2020	Chase Card Servi	AMZN-1-4 port USB 3.0 hub	ESD	14.48
Total 5025 -	Office Supplies			14.48
5035 - Ship 04/19/2020	ping/Postage/PO Box Chase Card Servi	Rental UPS-return postage for pulleys returned do to incorrect ones	ESD	12.80
Total 5035	Shipping/Postage/PO	Box Rental		12.80
	crptn/Dues/Membrsh			
04/19/2020 04/19/2020 04/19/2020 04/19/2020	Chase Card Servi Chase Card Servi Chase Card Servi Chase Card Servi	State Fireman's(SFFMA)-certification applications for 1-driver operat State Fireman's - membership for R. Warford State Fireman's - certification application - 1-rope rescue I, 1-rope re YMCA-April Membership-Curtis-femily	ESD ESD ESD ESD	100.00 50.00 75.00 58.00
	erne en en terter			30.00

Minutes BCESD #2 May 21, 2020 Page **27** of **36**

Cassie Volunteer Fire Department Profit & Loss Detail April 2020

04/19/2020 04/19/2020 04/19/2020 04/19/2020 04/19/2020 04/19/2020 Total 5040 -	Chase Card Servi Chase Card Servi Chase Card Servi	YMCA-April Membership-Shields-senior single YMCA-April Membership-Sanchez-couple	ESD	3
04/19/2020 04/19/2020 04/19/2020		VMCA.April Membership-Sanchez-counter	and the second sec	
04/19/2020 04/19/2020	Chase Card Servi	a second of special states of the second s	ESD	4
04/19/2020		YMCA-April Membership-Kelley-family	ESD	5
	Chase Card Servi	Your First Due web hosting for April 2020	ESD	2
Total 5040 ·	Chase Card Servi	YMCA-April Membership-Warford-family	ESD	5
	Subscrptn/Dues/Memb	nshpRecMgmt.		50
Total 5000 · AD	MINISTRATIVE			53
5200 · PAID PO				
5205 - Base 04/09/2020	Derrick R Curtis	Selary	FDE	1.88
04/23/2020	Denick R Curtis	Selary	FDE	1,88
Total 5205		unity (1.042	3,76
	SS & Medicare Tax I	dateb.		-
04/09/2020	Denick R Curtis	Payroll for period beginning 3-30-20 and ending 4-10-20	FDE	14
04/23/2020	Denick R Curtis	Payroll for period beginning 4-13-20 and ending 4-24-20	FDE	14
	CVFD SS & Medicare	Tip: Millch		28
Total 5200 · PA	D POSITION			4,05
	G AND GROUNDS			
04/19/2020	orial Supplies Chase Card Servi	Lowes-1-8 double pack plus of paper towels	ESD	1
	Janitorial Supplies	comer r-o acade proviptes or paper tomas		
04/19/20/20	chase Card Servi	Satellite Station- security monitoring for the months of Apr, May, Jun	ESD	11
Total 5300 -	Repairs and Maintenar			11
04/15/2020	rical Service PEC	Acct # 3000098825-for electric service period 2-19-20 - 3-21-20	ESD	21
Total 5330	Electrical Service			21
5335 - Tolor	hone Service			
04/19/2020	Chase Card Servi	VZWRLSS-charges for the time frame 12-11-19 thru 3-10-20 failed to	ESD	90
Total 5335	Telephone Service			90
Total 5300 · BU	LDING AND GROUND	16		1,27
7000 · OPERAT	IONS			
7012 - Fueln	nan-Vehicles & Equip			
04/19/2020	Fuelman	Best Stop-#4460 regular and calls	ESD	3
04/19/2020	Fuelman	Kwik Chek-#4460 regular and calls	ESD	2
04/19/2020	Fuelman	Kwik Chek-#4480 regular and calls	ESD	1
04/19/2020	Fuelman	Kwik Chek-#4451 pump- Mutual Aid-Burnet city-#20-00022	FDMA	
04/19/2020	Fuelman	Kwik Chek-#4420-Structure Fire-108 Agarite-Cessie-#20-00028	ESD	3
04/19/2020	Fuelman	Kwik Chek-#4421-Structure Fire-108 Agarite-Cessie-#20-00028	ESD	3
04/19/2020	Fuelman	Kwik Chek-#4421-Structure Fire-108 Agarta-Cessie-#20-00028	ESD	2
04/19/2020	Fuelman	Kwik Chek-#4440-Structure Fires-#20-00028, Mutual Aid Hoover Vall	FDMA	3
04/19/2020	Fuelman	Stripes #4450-EMS Big Chief and Grassfire on Hwy 29 #20-00032 &	ESD	4
04/19/2020	Fuelmen	Kwik Chek #4451-Mutual Aid Burnet-City-grass fire #20-00022	FDMA	
04/19/2020	Fuelman	Kwik Chek #4451-Mutual Aid-Hoover Valley grass fire #20-00041	FDMA	1
Total 7012 ·	Fuelman-Vehicles & E	quipment		32
	Responder Supplies			
04/19/2020	Chase Card Servi	Lowes for 5 pairs of safety glasses due to Covid 19	ESD	5
04/19/2020	Chase Card Servi	PPEKITS 10 ppe suits due to covid 19	ESD	13
04/19/2020	Chase Card Servi	Buchanan Store - spray bottles for disinfectant and hand sanitizer	ESD	
04/19/2020	Chase Card Servi	PPEKITS-10 PPE kits for personnel due to COVID-19	ESD	22
Total 7080 -	First Responder Suppl	es		43

Page 2

Minutes BCESD #2 May 21, 2020 Page **28** of **36**

5:41 PM

05/13/20 Accrual Basis

5:41 PM 05/13/20 Accrual Basis

Cassie Volunteer Fire Department Profit & Loss Detail April 2020

Date	Name	Memo	Class	Amount
7060 - Reha 04/19/2020	bilitation Supplies Chase Card Servi	Walmart-5-12 pixs of gatorade and 10 bottles of body armor-protein d	ESD	48.28
Total 7080	Rehabilitation Supplies			48.28
7080 - Vehic 04/19/2020	cle Maintenance/Repai Chase Card Servi	ir C Undy - blade and chain for chainsaw	ESD	74.32
Total 7080	Vehicle Maintenance/R	lepair		74.32
7085 - Vehic 04/19/2020	che Maint/Repr(Vendor Chase Card Servi	Discount Tire-replace tire on B3-4451	ESD	38.25
Total 7085	Vehicle Maint/Repr(Ver	ndor)		38.25
7090 - Equi 04/19/2020	omt Repimt/Fire Fight Chase Card Servi	a) WPSG-replacement of Nightstick Fortern intrinsically safe Heimet-mo	ESD	99.95
Total 7090 ·	Equipmt Replint(Fire Fi	ishta)		99.95
04/19/2020 04/19/2020	ue Equipment - NEW Chase Card Servi Chase Card Servi Rescue Equipment - N	WP9G-rescue equipment-2-single pulleys, 1-double pulley, 2-rigging WP9G-difference due for pulleys ordered that were incorrect and the EW	ESD ESD	569.97 26.00 595.97
Total 7000 · OP				1.612.31
8000 - TRAININ		State Fireman's - class D. Curtis-Fire and Emergency Services Instru Pire Protection-manual for Fire and Emergency Services Instructor d Pappai-TX Emergency Educators- class for D. Curtis - Instructor I-Co	ESD ESD ESD	248.00 72.68 257.79
Total 8020 -	Training -VENDOR			578.47
Total 8000 · TR	AINING			578.47
	EXPENDITURES /Ground Equipment Professional Turf	Order # 3031008-00-For One-72949 Toro Riding Lawn Mower-52" Tu	ESDC	8.007.51
	Lawn/Ground Equipme	••••••	2000	8.007.51
	PITAL EXPENDITURE			8,007.51
otal Expense	PITAL EXPENSITORE	•		18,059.62
ncome				39,951.84

Page 3

Minutes BCESD #2 May 21, 2020 Page **29** of **36**



Request for Approval and Funding of Capital Expenditures

Cassie Volunteer Fire Department and EMS INC.

Burnet County, TX

Service Provider for Burnet County ESD #2

Staffed by Professional Volunteers Since 1977

"Guardians of Our Communities"







Minutes BCESD #2 May 21, 2020 Page **30** of **36**

Cassie VFD is seeking approval and funding for the following Capital Expenditures.

Items	Description	QTY	Amount
Tires	Tires for Tender 1	4 x 618.00	\$2,472.00
	Shop Fee	2 x 459.00 1	\$918.00 \$120.00

Total amount requested for funding is \$3,510.00

Minutes BCESD #2 May 21, 2020 Page **31** of **36**

2

11:39 AM 05/12/20 Cash Basis

Burnet County Emergency Services District #2 Balance Sheet As of April 30, 2020

	Apr 30, 20
ASSETS	
Current Assets	
Checking/Savings Certificate of Deposit 33086	155,376.28
First State Bank of Burnet	151,769.75
Total Checking/Savings	307,148.03
Total Current Assets	307,148.03
TOTAL ASSETS	307,146.03
LIABILITIES & EQUITY	
Equity Unrestricted Net Assets	000.005.07
Net Income	298,905.67 70,240.98
Total Equity	307,148.03
TOTAL LIABILITIES & EQUITY	307,146.03

Respectfully submitted, Richard Bremer, Treasurer

Page 1

Minutes BCESD #2 May 21, 2020 Page **32** of **36**

1:25 PM 05/08/20 Cash Basis

Burnet County Emergency Services District #2 Profit & Loss Budget vs. Actual October 2019 through April 2020

	TOTAL				
	Apr 20	Budget	Oct '19 - Apr 20	Budget	\$ Over Budget
Income					
Cash Reserves	0.00		0.00	0.00	0.0
Government Contracts					
Local Government Contracts	0.00	1,200.00	220,244.34	226,000.00	-5,755.8
Government Contracts - Other	1,985.31		6,869.25		
Total Government Contracts	1,985.31	1,200.00	227,113.59	226,000.00	1,113.5
Interest Earned	6.27	7.63	1,218.89	45.81	1,171.0
Investments					
Interest-Savings, Short-term CD	0.00	0.00	0.00	772.00	-772.0
Total Investments	0.00	0.00	0.00	772.00	-772.0
Refund	0.00	0.00	0.00	0.00	0.0
Reimburse Expenses	0.00	0.00	0.00	0.00	0.0
Total Income	1,991.58	1,207.63	228,330.48	226,817.81	1,512.6
Expense					
Contract Services					
Accounting Fees	0.00	0.00	6,200.00	6,700.00	-500.0
Cassie Volunteer Fire Dept	40,069.00	40,070.00	120,207.00	120,210.00	-3.0
CVFD-Capital Expenditures	0.00	0.00	28,097.11	42,500.00	-18,402.8
Insurance-Liability & D.O.	0.00	0.00	1,508.00	1,572.00	-84.0
Insurance-Workers Compensation	0.00	0.00	323.00	358.00	-35.0
Legal Fees	40.00	175.63	214.76	449.76	-295.0
Outside Contract Services	977.80	951.00	1,955.60	2,780.00	-824.4
Total Contract Services	41,088.80	41,198.63	158,505.47	174,569.76	-18,084.2
Operations					
Meeting space fees	150.00	150.00	450.00	450.00	0.0
Newspaper Advertisement	0.00	0.00	0.00	0.00	0.0
Postage, Mail Service	0.00	0.00	0.00	0.00	0.0
Total Operations	150.00	150.00	450.00	450.00	0.0
Other Types of Expenses					
Memberships and Dues	0.00	0.00	0.00	0.00	0.0
Other Costs	0.00	0.00	0.00	0.00	0.0
Total Other Types of Expenses	0.00	0.00	0.00	0.00	0.0
Travel and Meetings					
Conference, Convention, Meeting	1,104.61	0.00	1,134.65	1,500.00	-365.3
Travel	0.00	0.00	0.00	600.00	-600.0
Total Travel and Meetings	1,104.61	0.00	1,134.65	2,100.00	-985.5
Voided Checks	0.00		0.00		
Total Expense	42,341.41	41,348.63	158,090.12	177,119.76	-19,029.6
Income	-40,349.83	-40,139.00	70,240.38	49,698.05	20,542.3

Page 1 of 1

Minutes BCESD #2 May 21, 2020 Page **33** of **36**

Enclosure 6

ESD #2 SALES TAX ELECTION

"THINGS TO DO"

- Advise Doug Ferguson of Cassie VFD's intention to "order an election" for November 3, 2020. Due in May 2020. (L.Schneider)
- Submit ESD#2 Proposition "A" language to Doug Ferguson around August 20, 2020. Need to firm this date up. (L. Schneider)
- Submit \$1,000.00 payment to Burnet County Election office in November 2020. (ESD#2 will be billed) (Bremer)
- Organize and distribute our first mailer. Date to send out-Assemble & mail out-
- Do we want to send another letter? When mail out? Message-
- Do we want to develop "get out the vote" post card mailers? Message-When mail-
- 7. Do we want any signs made up, what should they read, when should they be displayed and where?
- Do we want a newspaper interview about ESD #2's election proposition? Who wants to respond? Date?
- Do we want to request POA's/HOA's post our mailer on their website?

Minutes BCESD #2 May 21, 2020 Page **34** of **36**

- 10. Do we want any signage for the 4TH of July parade? If so how many and what do you want them to say? Locations?
- 11. POA and Cassie Community Center Pot Luck Dinner presentation? Date?
- 12. Vote signs located at each entrance week before election? Message?

May 8, 2020

Minutes BCESD #2 May 21, 2020 Page **35** of **36**

Enclosure 7

YOUR EMERGENCY SERVICE DISTRICT #2 & CASSIE VFD

NEEDS YOUR YES VOTE!

On November 3, 2020 voters in Precinct 7 that live in the Cassle Fire District will be asked to vote "YES" for a proposition to secure the <u>UNCLAIMED SALES TAX</u> for the Emergency Service District #2 and Cassle Fire. When approved, the funds will be used to defray the ever increasing high expense associated with providing fire, rescue and EMS protection to all residents in the communities we serve.

Emergency Service District #2 and Cassie Fire will place a sales tax proposition on the ballot that will ask our voters to approve a 2% tax on certain purchases in the Cassie Fire District. "This proposition will not increase taxes to our voters, but will authorize through voting, the reallocation of existing tax dollars available."

Today the maximum Sales Tax allowed in State of Texas is 8.25% on certain purchases. Texas collects 6.25% on those purchases. By law, the remaining 2% is available to eligible local jurisdictions such as Emergency Service Districts (ESD's).

Any ESD or State approved jurisdiction may collect up to 2% of the unclaimed Sales Tax for each district, as long as, the voters approve through an election.

You may ask where do these unclaimed sales tax dollars go today. If there are no approved local jurisdictions that claim these funds through a voter election, then all unclaimed sales tax dollars will automatically revert to the Texas state treasury, until claimed.

Again, we ask for your <u>"YES</u>" vote on November 3, 2020 to keep our sales tax dollars in the Emergency Service District #2 and Cassie Fire working to protect the safety and well being to our people and communities.

Should you require further information, visit our website at cassievfd.com.

Thank You!

May 4, 2020

Minutes BCESD #2 May 21, 2020 Page **36** of **36**